# **Durable**

Fiberglass windbars won't bend or break

Automatically resets after impact



# High Performance Vinyl & Mesh Roll-Up Doors at Affordable Prices!



# **Quick & Easy Installation**

Upper Box completely assembled in factory

# Multi-Season

Exchangeable panels available in mesh, clear & solid vinyl

# Fire Resistant

Meets NFPA-701 & CSFM standards for flame retardancy

# **Applications Include:**

- Loading Docks
- Waste Areas
- Plant Overhead Doors
- Garages

- Food Packaging & Processing Facilities
- Car Washes
- Process Areas



## **Material & Sizes**

### **Panel Construction**

· G-2 Doors feature welded seams for strength & durability.

#### **Material**

- Easily replaceable, exchangeable panels available in solid vinyl, mesh, & clear PVC.
  - 11 oz Mesh: 17 X 11 polyester scrim/65% shade factor
  - 18 oz Coated Colored Vinyl
  - 40 mil Double Polished Clear PVC
- · Resistant to all ultraviolet rays
- · Rot, tear and mildew resistant

### Sizes


- G2 Doors are available custom sizes up to 16' x 16'
- G2 5400 is available custom sizes up to 12' x 12'






### Colors

### **18oz Vinyl Color Options**



### **Mesh Color Options**



# **Hardware & Components**

### **Extruded PVC Side Seals**

Ensures a tight seal along vertical edges

# Custom Extruded Aluminum Side Beams

2" deep sleek design

# **Custom Fiberglass Windbars**

Bend if loaded, Won't break or kink

### **Complete Roll Cover**

 Complete Roll Cover allows for water run off

# Extruded PVC Side Seals







# **Reverse Safety Feature**

Door automatically reverses if beam photo eye is broken.

### **Auto Reset**

· Automatically resets after impact or blow out

# **Operations/Models** Available in a both Manual & Motorized Operations



### 1800 Series

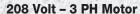
- 18" per second
   In Tube Motor
- 110 Volt Motor
- 12/24\* Cycles per hour
- Limit Switch Controls



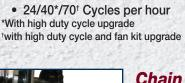
**Options:** 

### 2800 Series

- 28" per second High Speed External Operator
- Completely Water & Dust Proof
- Direct Quill Drive to Door
- Sealed Oil Bath Right Angle Drive
- Manual Crank Overide in Case of Power Failure
- Nema 4 Control Standard
- Integrated Auto-Close Timer



• 120 Cycles Per Hour



110 Volt - 1 PH Motor

### **Chain Hoist Series**

- Manual Open and Close with a Chain Hoist Mechanism
- Start-Stop at any Location
- Lockable



### 3600 Series

- 36" per second High Speed External Operator
- 110 Volt Motor
- 160 Cycles per hour
- Chain Hoist Override in Case of Power Failure
- Nema 1 Control Standard
- Integrated Auto-Close Timer
- Maintenance Request Indicator



### 5400 Series

- 54" per second High Speed External Operator
- 150+ cycles per hour
- 110 Volt Motor
- Direct Quill Drive to Door
- Sealed Oil Bath Right Angle Drive
- Manual Crank
   Override in Case of Power Failure
- Soft Start and Stop
- Auto Close Timer Included

# **Mounting**

### **Face Mount**

- Mount to the face of the building
- Upper box completely assembled

## **Projection Mount**

- Mount inside the building beyond the existing security door
  - Custom aluminum standoff brackets and corner gussets used to extend the door from the wall past the existing door.
  - Vinyl filler panels included to fill the space between the wall and the door.
- Upper Box Completely Assembled
- \* Projection Mount Site Survey Form Required with order

Additional mounting requirements:

www.goffscurtainwalls.com/product-literature-specifications

# **Options & Accessories**



Nema 1 -3 Button Controller Standard on G-2 Doors



**RF** with **Remote Control** Transmitter and a receiver. Perfect for use with Fork Lift/ Vehicle Drivers!



**Pull Cord** Mounts to the ceiling. Perfect for Pedestrians & Fork Lift/ Vehicle Drivers!



Motion **Detector** Motion detectors automatically

detect pedestrian and vehicle motion within a certain range of the detector.



Single Push **Button** Operate the door with a single push of a button with this economical option.



**Nema 4 Wired** Controller For Interior & **Exterior Use** (Available with Locking Option)

G-2 DOORS  $\cdot$  VINYL lpha mesh roll-up doors  $\cdot$  G-2 doors  $\cdot$  Vinyl lpha mesh roll-up doors



**Motor Weather Cover** Protect the motor with a weather cover! Available for left or right side motors. (3600 Series Only)

Warranty: Goff's Enterprises, Inc warrants all G2 Doors Systems for 3-years – limited warranty on materials and workmanship. Warranty excludes electric motor and spring-assist roll-up mechanism; warranty on these items is 1 year. Goff's reserves the right to repair or replace warranty items at its discretion.

# **Goff's Other Products**

### Goff's Product line includes a variety of custom made vinyl products.

Other products include High Performance Vinyl & Mesh Doors, Roll-up Curtains, Outdoor & Super Exterior Curtains, Climate Control Curtains, Welding Curtains, Strip Doors, Welding Screens, Privacy Screens, Noise Control Curtains & Screens, Trailer Doors, Manual Bug Blocking Doors, Food Processing Curtains, & More!



**Distributed By** 



Tel. (55) 44 40 35 08

E-mail. servicio@dock-depot.com.mx Portal. www.dock-depot.com.mx



